Harrison St.

304 W. Harrison Kent, WA 98032





THE SPACE

| Location | 304 W. Harrison, Kent, WA, 98032 |
|-----------------|----------------------------------|
| County | King |
| APN | 982570-0285 |
| Square Feet | 6849 |
| Annual Rent PSF | \$15.00 |
| Lease Type | NNN |

| POPULATION | | |
|------------|--------|---------|
| 1 MILE | 3 MILE | 5 MILE |
| 15,438 | 94,372 | 263,549 |



| AVERAGE HOUSEHOLD INCOME | | | |
|--------------------------|----------|----------|--|
| 1 MILE | 3 MILE | 5 MILE | |
| \$61,022 | \$78,926 | \$86,854 | |

HIGHLIGHTS

- Easy access to Highway 167
- Located in vibrant downtown Kent
- Close proximity to Kent Station and rail services
- Adjacent to Town Square Plaza and Kent Library
- Complete renovation of interior building
- Walking distance to King County Court House and Kent Commons



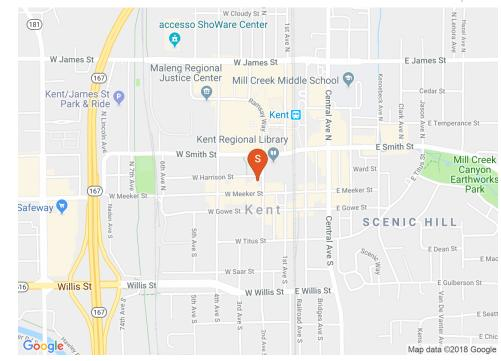
| NUMBER OF H | NUMBER OF HOUSEHOLDS | | | |
|-------------|----------------------|--------|--|--|
| 1 MILE | 3 MILE | 5 MILE | | |
| 6,104 | 33,959 | 94,070 | | |

| Site Description | |
|---------------------|--------|
| BUILDING SF | 6,849 |
| GLA (SF) | 6,849 |
| LAND SF | 16,200 |
| LAND ACRES | 0.37 |
| YEAR BUILT | 1985 |
| YEAR RENOVATED | 2019 |
| ZONING TYPE | DCE |
| BUILDING CLASS | В |
| NUMBER OF STORIES | 2 |
| NUMBER OF BUILDINGS | 1 |
| CORNER LOCATION | Yes |

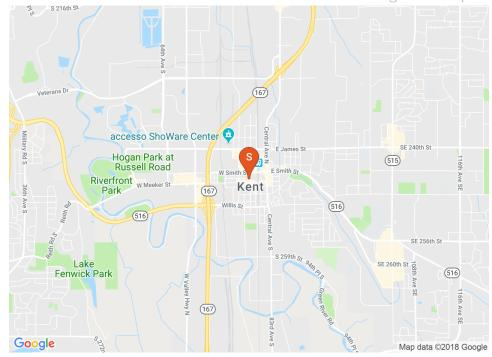
Harrison St.

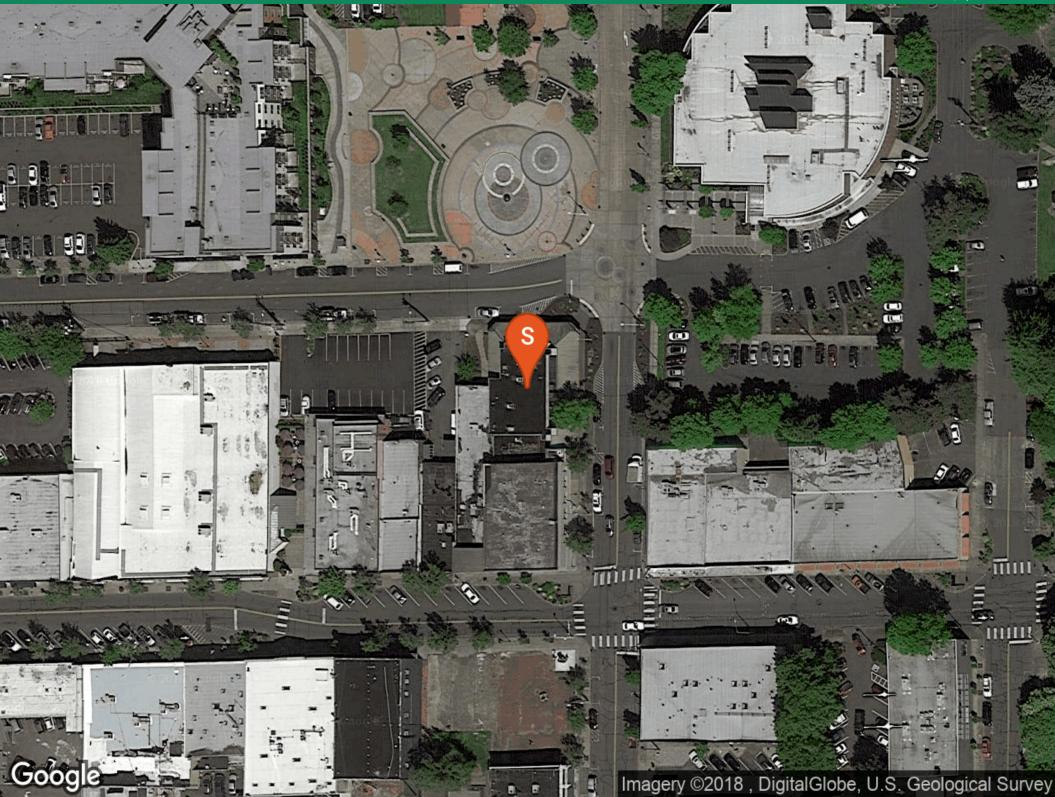
Location Summary | 04

Great corner location at West Harrison Street and 2nd Avenue North. Building interior is being completely renovated for new tenants to enjoy! Location is prime in the heart of downtown Kent across the street to the Town Square Plaza which hosts food trucks, farmers' markets and holiday festivities and Kent Station - a one stop place for entertainment. Property is close to restaurants, shops, library, public parking, train station and the King County Courthouse, among many other locations. Locator Map



Regional Map






1

| RSF | 3,010 | ANNUAL RENT PSF | \$13 - \$17 |
|-----------------------|---------|-----------------|---------------|
| LEASE TYPE | NNN | LOW | HIGH |
| RENT PSF (YEARLY) | \$15.95 | | |
| RENT PSF (MONTHLY) | \$1.33 | LOW | HIGH |
| | | RSF 3 | 3,010 - 9,726 |
| | | LOW | HIGH |

215 1st Ave S 215 1st Avenue S, Kent, WA 98032

| 2 | RSF | 5,690 | ANNUAL RENT PSF | \$13 - \$17 |
|---------------|-----------------------|----------------|-----------------|---------------|
| | LEASE TYPE | Modified Gross | LOW | HIGH |
| | RENT PSF (YEARLY) | \$17.00 | | |
| | RENT PSF (MONTHLY) | \$1.42 | OCCUPANCY | |
| | | | LOW | HIGH |
| | | | RSF | 3,010 - 9,726 |
| E24 M/ Maakar | | | LOW | HIGH |

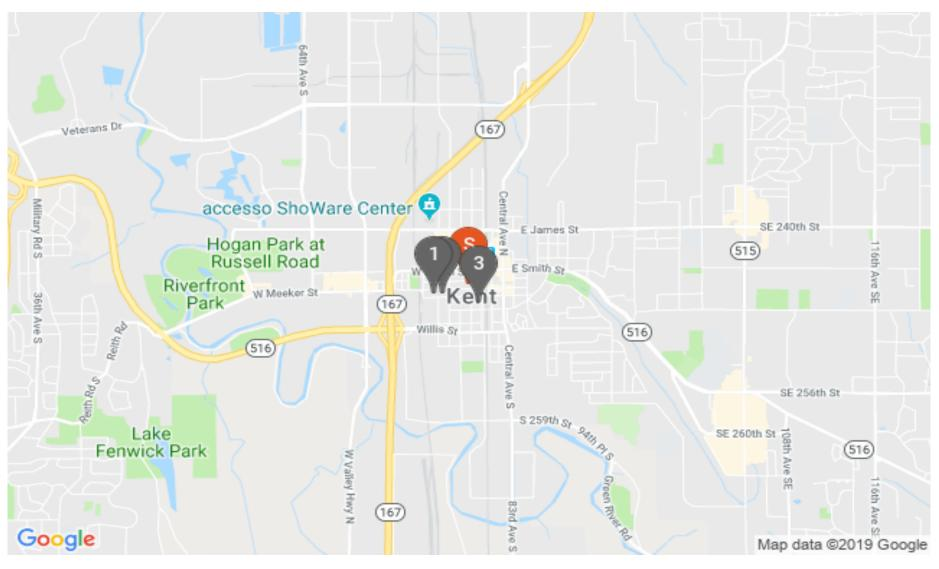
524 W. Meeker 524 West Meeker, Kent, WA 98032 3



Kent Professional Center 610 West Meeker, Kent, WA 98032

| S | | RSF | 6,849 | ANNUAL RENT PSF | \$13 - \$17 |
|---|-------------|-----------------------|---------|-----------------|---------------|
| | | YEAR BUILT | 1985 | LOW | HIGH |
| | | RENT PSF (YEARLY) | \$15.00 | | |
| | | RENT PSF (MONTHLY) | \$1.25 | LOW | HIGH |
| | 1 | | | RSF | 3,010 - 9,726 |
| | Harrison St | | | LOW | HIGH |

Harrison St. 304 W. Harrison, Kent, WA 98032



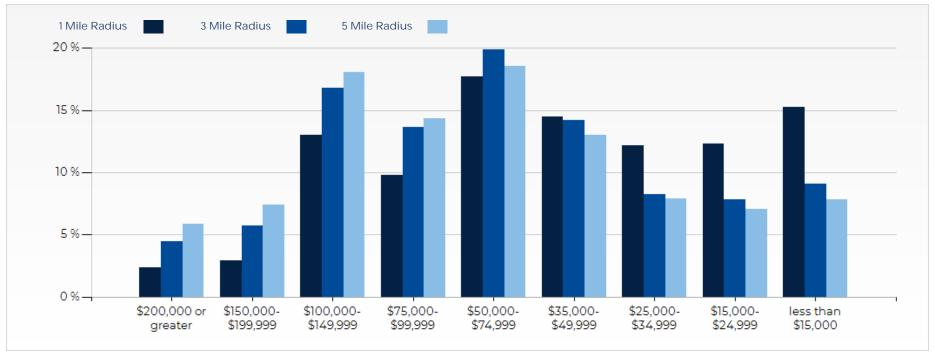
| # | Property Name | Address | City |
|---|--------------------------|------------------|------|
| S | Harrison St. | 304 W. Harrison | Kent |
| 1 | Kent Professional Center | 610 West Meeker | Kent |
| 2 | 524 W. Meeker | 524 West Meeker | Kent |
| 3 | 215 1st Ave S | 215 1st Avenue S | Kent |

| POPULATION | 1 MILE | 3 MILE | 5 MILE |
|------------------------------------|--------|---------|---------|
| 2000 Population | 12,350 | 73,446 | 209,090 |
| 2010 Population | 13,639 | 84,750 | 236,399 |
| 2018 Population | 15,438 | 94,372 | 263,549 |
| 2023 Population | 16,499 | 100,183 | 281,064 |
| 2018 African American | 2,196 | 11,675 | 28,680 |
| 2018 American Indian | 211 | 896 | 2,277 |
| 2018 Asian | 1,583 | 18,948 | 49,924 |
| 2018 Hispanic | 3,686 | 16,943 | 41,933 |
| 2018 White | 7,911 | 45,234 | 137,301 |
| 2018 Other Race | 1,970 | 8,742 | 21,886 |
| 2018 Multiracial | 1,028 | 6,781 | 17,342 |
| 2018-2023: Population: Growth Rate | 6.70 % | 6.00 % | 6.50 % |

| 2018 HOUSEHOLD INCOME | 1 MILE | 3 MILE | 5 MILE |
|-----------------------|----------|----------|----------|
| less than \$15,000 | 931 | 3,098 | 7,350 |
| \$15,000-\$24,999 | 751 | 2,664 | 6,659 |
| \$25,000-\$34,999 | 741 | 2,801 | 7,444 |
| \$35,000-\$49,999 | 885 | 4,826 | 12,227 |
| \$50,000-\$74,999 | 1,081 | 6,755 | 17,439 |
| \$75,000-\$99,999 | 597 | 4,642 | 13,490 |
| \$100,000-\$149,999 | 795 | 5,715 | 17,000 |
| \$150,000-\$199,999 | 177 | 1,950 | 6,958 |
| \$200,000 or greater | 144 | 1,507 | 5,503 |
| Median HH Income | \$44,610 | \$60,787 | \$67,317 |
| Average HH Income | \$61,022 | \$78,926 | \$86,854 |

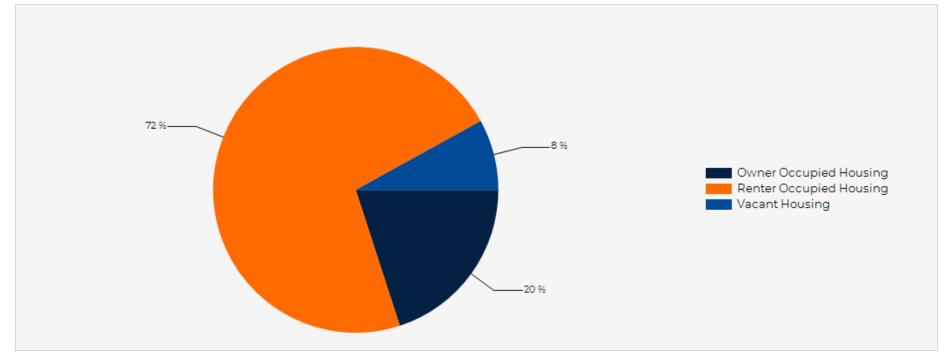
| HOUSEHOLDS | 1 MILE | 3 MILE | 5 MILE |
|------------------------------------|--------|--------|---------|
| 2000 Total Housing | 5,850 | 30,288 | 82,228 |
| 2010 Total Households | 5,547 | 31,275 | 86,295 |
| 2018 Total Households | 6,104 | 33,959 | 94,070 |
| 2023 Total Households | 6,454 | 35,666 | 99,310 |
| 2018 Average Household Size | 2.38 | 2.73 | 2.77 |
| 2000 Owner Occupied Housing | 1,564 | 13,932 | 45,776 |
| 2000 Renter Occupied Housing | 3,867 | 15,064 | 33,441 |
| 2018 Owner Occupied Housing | 1,342 | 16,419 | 53,994 |
| 2018 Renter Occupied Housing | 4,762 | 17,540 | 40,075 |
| 2018 Vacant Housing | 506 | 1,959 | 5,391 |
| 2018 Total Housing | 6,610 | 35,918 | 99,461 |
| 2023 Owner Occupied Housing | 1,486 | 17,688 | 58,478 |
| 2023 Renter Occupied Housing | 4,968 | 17,977 | 40,833 |
| 2023 Vacant Housing | 504 | 2,010 | 5,505 |
| 2023 Total Housing | 6,958 | 37,676 | 104,815 |
| 2018-2023: Households: Growth Rate | 5.60 % | 4.95 % | 5.45 % |

2018 Household Income

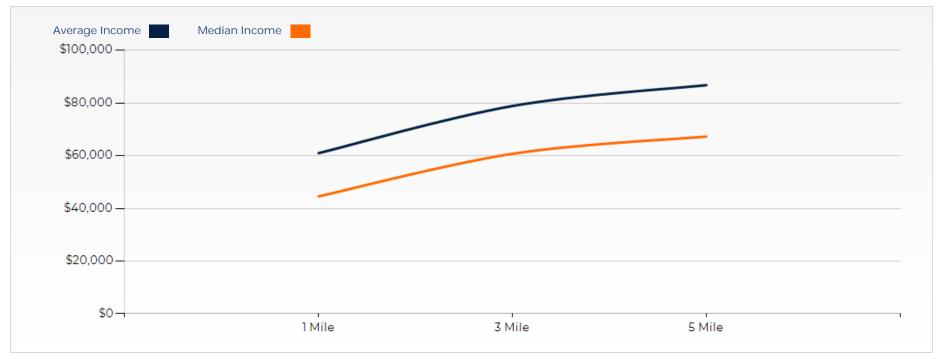




2018 Household Occupancy - 1 Mile Radius



2018 Household Income Average and Median



Harrison St.

CONFIDENTIALITY and DISCLAIMER

The information contained in the following offering memorandum is proprietary and strictly confidential. It is intended to be reviewed only by the party receiving it from Seattle Commercial Real Estate and it should not be made available to any other person or entity without the written consent of Seattle Commercial Real Estate.

By taking possession of and reviewing the information contained herein the recipient agrees to hold and treat all such information in the strictest confidence. The recipient further agrees that recipient will not photocopy or duplicate any part of the offering memorandum. If you have no interest in the subject property, please promptly return this offering memorandum to Seattle Commercial Real Estate. This offering memorandum has been prepared to provide summary, unverified financial and physical information to prospective purchasers, and to establish only a preliminary level of interest in the subject property.

The information contained herein is not a substitute for a thorough due diligence investigation. Seattle Commercial Real Estate has not made any investigation, and makes no warranty or representation with respect to the income or expenses for the subject property, the future projected financial performance of the property, the size and square footage of the property and improvements, the presence of absence of contaminating substances, PCBs or asbestos, the compliance with local, state and federal regulations, the physical condition of the improvements thereon, or financial condition or business prospects of any tenant, or any tenant's plans or intentions to continue its occupancy of the subject property.

The information contained in this offering memorandum has been obtained from sources we believe reliable; however, Seattle Commercial Real Estate has not verified, and will not verify, any of the information contained herein, nor has Seattle Commercial Real Estate conducted any investigation regarding these matters and makes no warranty or representation whatsoever regarding the accuracy or completeness of the information provided. All potential buyers must take appropriate measures to verify all of the information set forth herein. Prospective buyers shall be responsible for their costs and expenses of investigating the subject property.

Exclusively Marketed by:

Tricia Leonard

Real Estate Broker 206-625-6941 License # 110366 tricia@commbrokerage.com

Jack B. Richlen

Designated Broker 206-551-6699 License # 13586 Jack@commbrokerage.com

